


#### Worklist: 6735

REVIEWED

By Britany Wylie at 1:22 pm, Mar 21, 2024

| LAB CASE   | <u>ITEM</u> | ITEM TYPE | DESCRIPTION                                     |
|------------|-------------|-----------|---|
| C2024-0383 | 1           | UCK       | AM 27 Urine Cannabinoids Confirmation by LC-QQQ |
| C2024-0388 | 1           | вск       | AM 27 Blood THC Quant by LC-QQQ                 |
| C2024-0426 | 1           | ВСК       | AM 27 Blood THC Quant by LC-QQQ                 |
| C2024-0440 | 1           | ВСК       | AM 27 Blood THC Quant by LC-QQQ                 |
| C2024-0446 | 1           | ВСК       | AM 27 Blood THC Quant by LC-QQQ                 |
| C2024-0503 | 1           | BCK       | AM 27 Blood THC Quant by LC-QQQ                 |
| C2024-0504 | 1           | ВСК       | AM 27 Blood THC Quant by LC-QQQ                 |





### AM# 27: Quantitation of THC and Metabolites in Blood and Urine by LC-MS/MS

Extraction Date: 3/20/24 Analyst: Anne Nord Plate Retest Date: 6/12/24 Plate lot#: 231212

Mobile phase A: 0.1% Formic Acid in LCMS Water Mobile phase B: 0.1% Formic acid in Acetonitrile

Blank Blood Lot: 23J52629

Blank Urine Lot: 1324 Column: UCT Selectra DA 100 x 2.1mm 3um LCMS-QQQ ID: 69679

#### **Pre-Analytic:**

□ I. Check levels of mobile phases and needle wash refill as needed. Ensure waste is not full.

⊠ 2. Ensure correct column is installed and begin mobile phase flow allow to equilibrate ~ 30 minutes.

#### **Analytic:**

☑ 1. Remove standards, plate, controls, and samples from cold storage. Allow to reach room temperature.

- Urine hydrolysis: add 1.5mL urine to blank plate, add 250μl 1N KOH. Shake and incubate at 40 degrees. for 15 minutes. Using a calibrated pipette, add 1000µl blood and urine (if applicable) (calibrated pipette) into the appropriate wells of analytical (standards) plate. Pipette ID: I41142J
- ☑ 3. Place on shaking incubator at ambient temp., 900rpm for 15 minutes.
- Δ 4. Add 500μL of 0.1% formic acid in water to blood samples, and 500μL of saturated phosphate buffer to the samples. urine samples in the wells of the analytical plate.
- ∑ 5. Place on shaking incubator at ambient temp., 900rpm for 15 minutes.
- 🖂 6. Transfer 700-800μL of blood+acid or urine+acid mixture to corresponding wells of SLE+ plate. Amount transferred: 800 µL
- (Load at 85-100 PSI- Selector to the right)
- $\boxtimes$  8. Wait 5 minutes.
- ⊠ 9. Add 2.25mL MTBE. (Add in 3 increments of 750uL)
- $\boxtimes$  10. Wait 5 minutes.
- □ 11. Apply positive pressure for approx. 15 seconds. (10-15 PSI- Selector to the left).
- ≥ 12. Add 2.25mL Hexane. (Add in 3 increments of 750uL)
- $\boxtimes$  13. Wait 5 minutes.
- ☑ 14. Apply positive pressure for approx. 15 seconds. (10-15 PSI- Selector to the left).
- ⊠ 16. Reconstitute in 100μL 100% MeOH and heat seal plate with foil. Place in autosampler and run worklist.

#### Post-Analytic

- $\boxtimes$  2. Make any necessary integration changes, Curve weighting of Linear 1/x with r<sup>2</sup> values  $\ge$ 0.98 for each analyte
- ⊠ 3. RT +/- 3% or 0.100 min, whichever is greater, +/- 20% Accuracy for greater than (+/- 30% for 10ng/ml or less). Ion ratios must be within +/- 20% of the averaged calibrators
- ☑ 4. Did all QCs pass for each analyte? (if not, describe in comments section)
- Enter QCs into control charting.
- Central File Packet to include: LIMS Worklist, Method Checklist, Calibration and Control Reports

COMMENTS: Negative urine did not inject on 3/20/24, sample was reconstituted and injected 3/21/24

| <br>       |  |
|------------|--|
| $\nearrow$ |  |

|   | 1                           | 2                      | 3              | 4 | 5 | 6 |
|---|-----------------------------|------------------------|----------------|---|---|---|
| а | cal 1                       | Internal control urine | negative urine |   |   |   |
| b | cal 2                       | negative blood         | 0383-1         |   |   |   |
| С | cal 3                       | 0388-1                 |                |   |   |   |
| d | cal 4                       | 0426-1                 |                |   |   |   |
| е | cal 5                       | 0440-1                 |                |   |   |   |
| f | cal 6                       | 0446-1                 |                |   |   |   |
| g | cal 7                       | 0503-1                 |                |   |   |   |
| h | Internal control<br>(blood) | 0504-1                 |                |   |   |   |

Plate position 3

c2024-\_\_\_--



**Batch results** D:\MassHunter\Data\2024\am 27-28\032024\QuantResults\am 27.batch.bin

**Calibration Last Update** 3/21/2024 10:19:39 AM

Instrument **Type** Acq. Method **Sample Position**  69679 QC thc quant 50 50.m P3-H1

**Injection Volume** 3/20/2024 4:43:55 PM

Acq. Date-Time Sample Info.

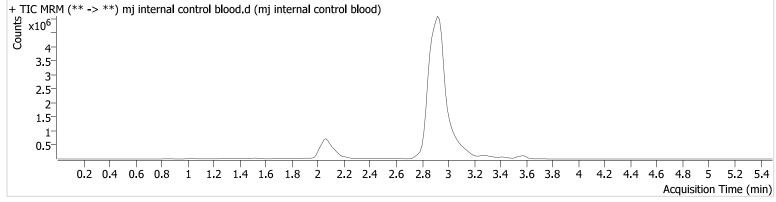
**Data File** Sample

Operator Comment

mj internal control blood.d mj internal control blood

Anne Nord

Only drugs and concentrations listed on the laboratory report itself are appropriate to be used for interpretation purposes. Any drugs or values included in the notes but not included on the report are used by laboratory personnel to make determinations/reach conclusions within the confines of



| Name     | RT    | Resp. | S/N    | Ratio  | S/N          | ISTD<br>Resp. | Final Conc.  |
|----------|-------|-------|--------|--------|--------------|---------------|--------------|
| THC-OH   | 2.066 | 42704 | 403.8  | 907.72 | $\infty$     | 3019615       | 4.774 ng/ml  |
| THC-COOH | 2.122 | 61279 | 1859.2 | 289.95 | 152558<br>.8 | 956111        | 13.714 ng/ml |
| THC      | 3.588 | 54355 | ∞      | 26.15  | ∞            | 379199        | 4.677 ng/ml  |



**Batch results** D:\MassHunter\Data\2024\am 27-28\032024\QuantResults\am 27.batch.bin

Calibration Last Update 3/21/2024 10:19:39 AM

Instrument **Type** Acq. Method **Sample Position** 

**Injection Volume** 

69679 Sample thc quant 50 50.m

P3-B2

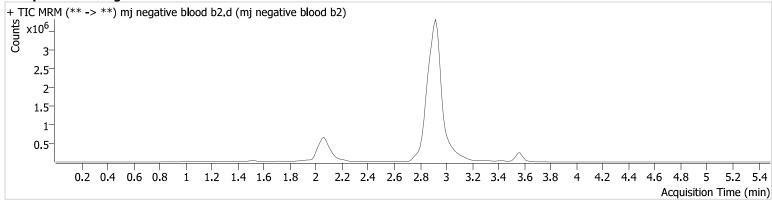
Acq. Date-Time 3/20/2024 4:50:29 PM Sample Info.

**Data File** Sample Operator

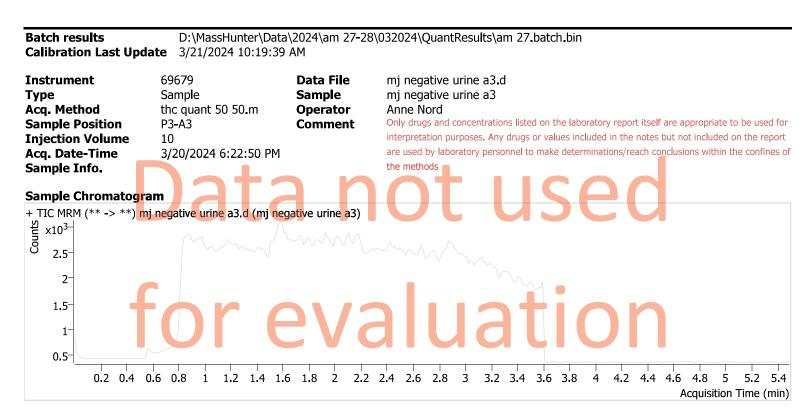
Comment

mj negative blood b2.d mj negative blood b2 Anne Nord

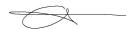
Only drugs and concentrations listed on the laboratory report itself are appropriate to be used for interpretation purposes. Any drugs or values included in the notes but not included on the report are used by laboratory personnel to make determinations/reach conclusions within the confines of







Did not inject sample was reconstituted and injected on 3/21/24 that sample will be evaluated



**Batch results** D:\MassHunter\Data\2024\am 27-28\032024\QuantResults\am 27.batch.bin

Calibration Last Update 3/21/2024 10:19:39 AM

Instrument **Type** Acq. Method **Sample Position**  69679 Sample thc quant 50 50.m

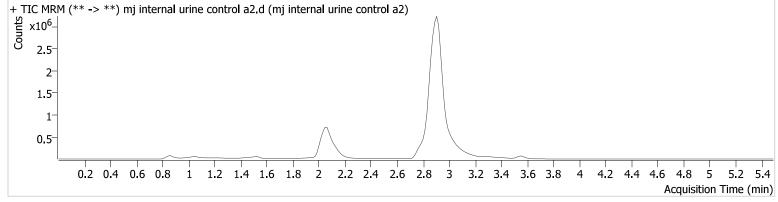
P3-A2 3/20/2024 6:42:38 PM

**Injection Volume** Acq. Date-Time Sample Info.


**Data File** Sample Operator Comment

mj internal urine control a2.d mj internal urine control a2 Anne Nord

Only drugs and concentrations listed on the laboratory report itself are appropriate to be used for interpretation purposes. Any drugs or values included in the notes but not included on the report are used by laboratory personnel to make determinations/reach conclusions within the confines of



| Name     | RT    | Resp. | S/N   | Ratio  | S/N          | ISTD<br>Resp. | Final Conc.  |
|----------|-------|-------|-------|--------|--------------|---------------|--------------|
| THC-OH   | 2.066 | 45074 | ∞     | 882.65 | ∞            | 3157611       | 4.814 ng/ml  |
| THC-COOH | 2.137 | 53996 | 150.6 | 311.63 | 155118<br>.3 | 766734        | 14.938 ng/ml |
| THC      | 3.558 | 30373 | 527.7 | 25.13  | $\infty$     | 218110        | 4.557 ng/ml  |



D:\MassHunter\Data\2024\am 27-28\032024\QuantResults\am 27.batch.bin **Batch results** 

Calibration Last Update 3/21/2024 10:19:39 AM

Instrument **Type** Acq. Method **Sample Position** 

**Injection Volume** 

69679 Sample thc quant 50 50.m

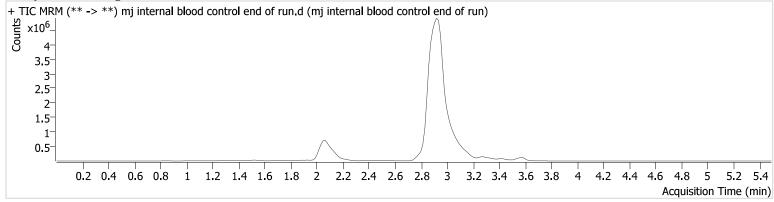
P3-H1 3/20/2024 6:49:14 PM

Acq. Date-Time Sample Info.

**Data File** Sample Operator Comment mj internal blood control end of run.d mj internal blood control end of run

Anne Nord

Only drugs and concentrations listed on the laboratory report itself are appropriate to be used for interpretation purposes. Any drugs or values included in the notes but not included on the report are used by laboratory personnel to make determinations/reach conclusions within the confines of



| Name     | RT    | Resp. | S/N      | Ratio  | S/N   | ISTD<br>Resp. | Final Conc.  |
|----------|-------|-------|----------|--------|-------|---------------|--------------|
| THC-OH   | 2.066 | 43988 | ∞        | 831.86 | ∞     | 2899019       | 5.088 ng/ml  |
| THC-COOH | 2.122 | 65935 | 311.4    | 282.12 | 143.6 | 974095        | 14.409 ng/ml |
| THC      | 3.573 | 58897 | $\infty$ | 26.63  | 129.9 | 394877        | 4.848 ng/ml  |



**Batch results** D:\MassHunter\Data\2024\am 27-28\032024\QuantResults\am 27.batch.bin

Calibration Last Update 3/21/2024 10:19:39 AM

Instrument
Type
Acq. Method
Sample Position

**Injection Volume** 

69679 Sample thc quant 50 50.m P3-A3

P3-A3 10 3/21/2024 9:48:56 AM

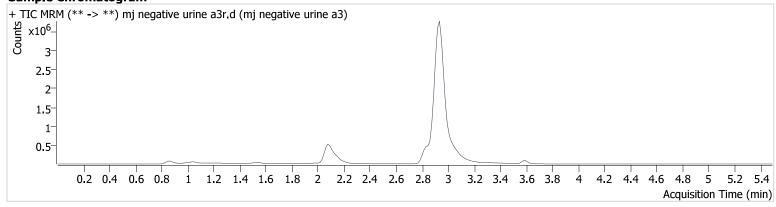
Acq. Date-Time
Sample Info.

Data File
Sample
O 50.m
Operator
Comment

File mj negative urine a3r.d mj negative urine a3 Anne Nord

Only drugs and concentrations listed on the laboratory report itself are appropriate to be used for interpretation purposes. Any drugs or values included in the notes but not included on the report are used by laboratory personnel to make determinations/reach conclusions within the confines of the methods.

**Sample Chromatogram** 



This sample was reconstituted and run 3/21/24



**Batch results** D:\MassHunter\Data\2024\am 27-28\032024\QuantResults\am 27.batch.bin

Calibration Last Update 3/21/2024 10:19:39 AM

Instrument **Type** Acq. Method **Sample Position**  69679 Sample thc quant 50 50.m

P3-H1

3/21/2024 9:55:42 AM Sample Info.

**Injection Volume** Acq. Date-Time

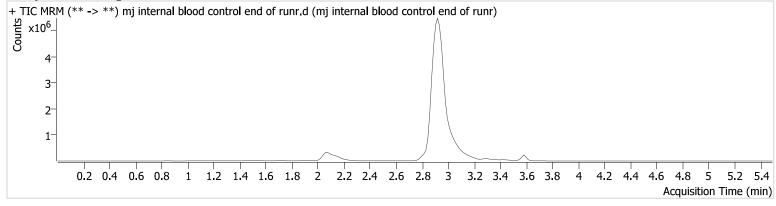
**Data File** Sample Operator Comment

mj internal blood control end of runr.d mj internal blood control end of runr

Anne Nord

Only drugs and concentrations listed on the laboratory report itself are appropriate to be used for interpretation purposes. Any drugs or values included in the notes but not included on the report are used by laboratory personnel to make determinations/reach conclusions within the confines of

#### **Sample Chromatogram**



| Name     | RT    | Resp. | S/N    | Ratio  | S/N                  | ISTD<br>Resp. | Final Conc.           |
|----------|-------|-------|--------|--------|----------------------|---------------|-----------------------|
| THC-OH   | 2.066 | 19088 | 102.8  | 849.65 | ∞                    | 1244933       | 5.136 ng/ml           |
| THC-COOH | 2.152 | 34276 | 1775.3 | 283.62 | 149591<br><b>.</b> 2 | 500566        | 14 <b>.</b> 561 ng/ml |
| THC      | 3.588 | 65492 | 4596.1 | 23.91  | 171.0                | 418095        | 5.069 ng/ml           |

Reconstituted and run 3/21/24

### Compound Calibration Report

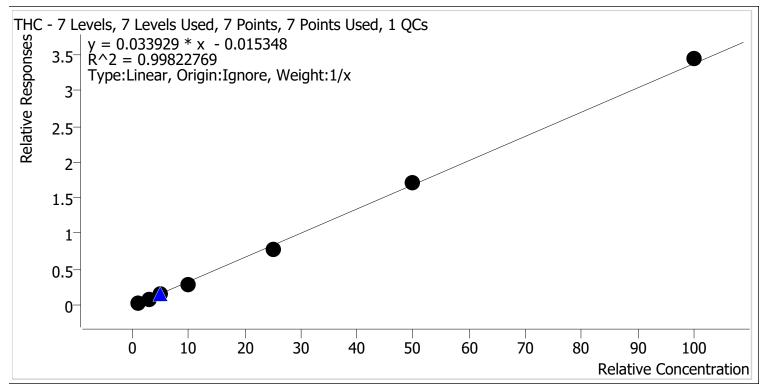


Batch results D:\MassHunter\Data\2024\am 27-28\032024\QuantResults\am 27.batch.bin

**Last Cal. Update** 3/21/2024 10:19 AM

Analyst Name ISP\datastor

Analyte THC Internal Standard THC-d3



| Sample   | Level | Enabled | Expected Concentration | Final Concentration | Accuracy |
|----------|-------|---------|------------------------|---------------------|----------|
| mj cal 1 | 1     | ~       | 1.0                    | 1.2                 | 122.9    |
| mj cal 2 | 2     | ~       | 3.0                    | 2.8                 | 92.6     |
| mj cal 3 | 3     | ~       | 5.0                    | 4.8                 | 96.2     |
| mj cal 4 | 4     | ~       | 10.0                   | 9.1                 | 91.1     |
| mj cal 5 | 5     | ~       | 25.0                   | 23.5                | 94.0     |
| mj cal 6 | 6     | ~       | 50.0                   | 50.6                | 101.2    |
| mj cal 7 | 7     | ~       | 100.0                  | 102.0               | 102.0    |

### Compound Calibration Report

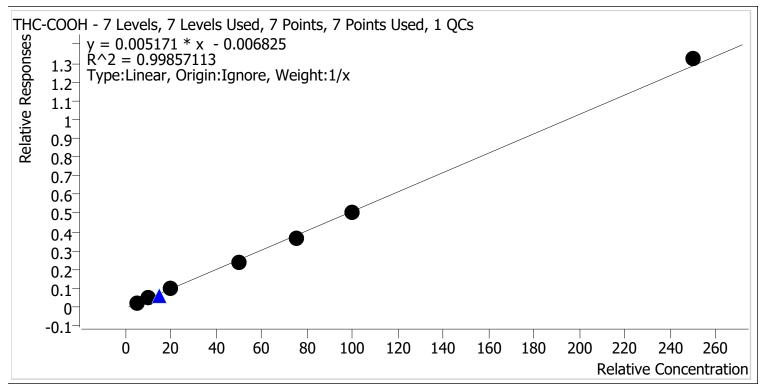


Batch results D:\MassHunter\Data\2024\am 27-28\032024\QuantResults\am 27.batch.bin

**Last Cal. Update** 3/21/2024 10:19 AM

Analyst Name ISP\datastor

Analyte THC-COOH Internal Standard THC-COOH-d9



| Sample   | Level | Enabled | Expected Concentration | Final Concentration | Accuracy |
|----------|-------|---------|------------------------|---------------------|----------|
| mj cal 1 | 1     | ~       | 5.0                    | 5.5                 | 109.5    |
| mj cal 2 | 2     | ~       | 10.0                   | 10.1                | 100.5    |
| mj cal 3 | 3     | ~       | 20.0                   | 19.5                | 97.6     |
| mj cal 4 | 4     | ~       | 50.0                   | 48.0                | 96.1     |
| mj cal 5 | 5     | ~       | 75.0                   | 71.3                | 95.1     |
| mj cal 6 | 6     | ~       | 100.0                  | 98.3                | 98.3     |
| mj cal 7 | 7     | ~       | 250.0                  | 257.3               | 102.9    |

### Compound Calibration Report

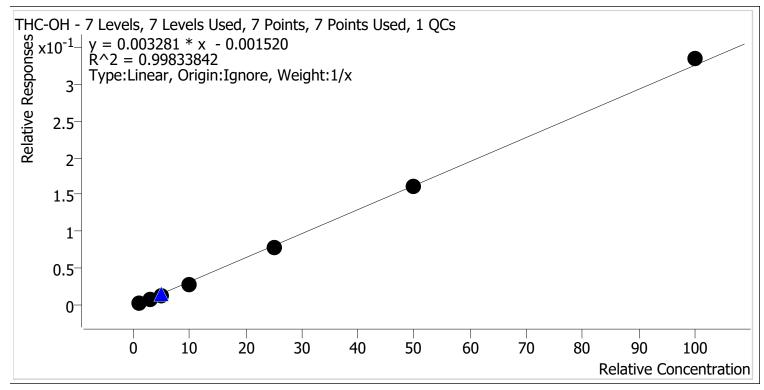


Batch results D:\MassHunter\Data\2024\am 27-28\032024\QuantResults\am 27.batch.bin

**Last Cal. Update** 3/21/2024 10:19 AM

Analyst Name ISP\datastor

Analyte THC-OH Internal Standard THC-OH-d3



| Sample   | Level | Enabled | Expected Concentration | Final Concentration | Accuracy |
|----------|-------|---------|------------------------|---------------------|----------|
| mj cal 1 | 1     | ~       | 1.0                    | 1.2                 | 122.4    |
| mj cal 2 | 2     | ~       | 3.0                    | 2.9                 | 97.4     |
| mj cal 3 | 3     | ~       | 5.0                    | 4.5                 | 90.9     |
| mj cal 4 | 4     | ~       | 10.0                   | 9.1                 | 91.2     |
| mj cal 5 | 5     | ~       | 25.0                   | 24.2                | 96.8     |
| mj cal 6 | 6     | ~       | 50.0                   | 49.3                | 98.7     |
| mj cal 7 | 7     | ~       | 100.0                  | 102.6               | 102.6    |



Batch results D:\MassHunter\Data\2024\am 27-28\032024\QuantResults\am 27.batch.bin

Calibration Last Update 3/21/2024 10:19:39 AM

Instrument
Type
Acq. Method
Sample Position
Injection Volume

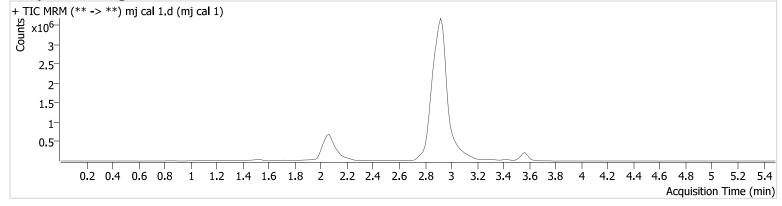
69679 Cal thc quant 50 50.m P3-A1

10 3/20/2024 3:57:39 PM

Acq. Date-Time Sample Info.

Data File Sample Operator Comment mj cal 1.d mj cal 1 Anne Nord

Only drugs and concentrations listed on the laboratory report itself are appropriate to be used for interpretation purposes. Any drugs or values included in the notes but not included on the report are used by laboratory personnel to make determinations/reach conclusions within the confines of the methods.



| Name     | RT    | Resp. | S/N   | Ratio               | S/N      | ISTD<br>Resp. | Final Con   | C.  |
|----------|-------|-------|-------|---------------------|----------|---------------|-------------|-----|
| THC-OH   | 2.051 | 8228  | ∞     | 801.40              | $\infty$ | 3298164       | 1.224 ng/ml | Low |
| THC-COOH | 2.137 | 20770 | 101.0 | 315. <del>4</del> 2 | 35.3     | 966870        | 5.474 ng/ml |     |
| THC      | 3.573 | 17399 | ∞     | 22.28               | $\infty$ | 659976        | 1.229 ng/ml |     |



**Batch results** D:\MassHunter\Data\2024\am 27-28\032024\QuantResults\am 27.batch.bin

Calibration Last Update 3/21/2024 10:19:39 AM

Instrument
Type
Acq. Method
Sample Position
Injection Volume

69679 Cal thc quant 50 50.m

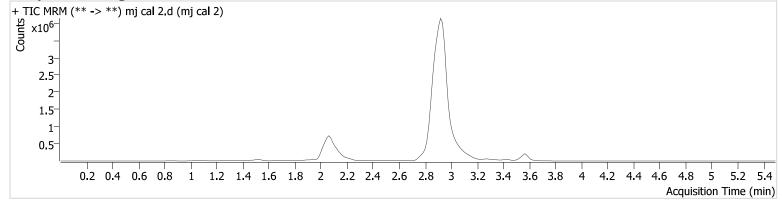
P3-B1 10 3/20/2024 4:04:25 PM

Acq. Date-Time Sample Info. Data File Sample Operator Comment

mj cal 2.d mj cal 2 Anne Nord

Only drugs and concentrations listed on the laboratory report itself are appropriate to be used for interpretation purposes. Any drugs or values included in the notes but not included on the report are used by laboratory personnel to make determinations/reach conclusions within the confines of

the method



| Name     | RT    | Resp. | S/N     | Ratio  | S/N      | ISTD<br>Resp. | Final Con    | C.  |
|----------|-------|-------|---------|--------|----------|---------------|--------------|-----|
| THC-OH   | 2.066 | 25850 | ∞       | 830.10 | $\infty$ | 3204003       | 2.922 ng/ml  | Low |
| THC-COOH | 2.137 | 45427 | 72588.8 | 292.76 | 133.8    | 1006150       | 10.051 ng/ml |     |
| THC      | 3.573 | 46490 | 1569.6  | 24.81  | ∞        | 588906        | 2.779 ng/ml  |     |



Batch results D:\MassHunter\Data\2024\am 27-28\032024\QuantResults\am 27.batch.bin

Calibration Last Update 3/21/2024 10:19:39 AM

Instrument
Type
Acq. Method
Sample Position
Injection Volume

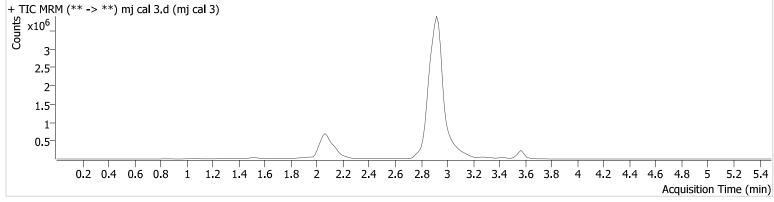
69679 Cal thc quant 50 50.m

P3-C1 10

**Acq. Date-Time** 3/20/2024 4:11:01 PM **Sample Info.** 

Data File Sample Operator Comment mj cal 3.d mj cal 3 Anne Nord

Only drugs and concentrations listed on the laboratory report itself are appropriate to be used for interpretation purposes. Any drugs or values included in the notes but not included on the report are used by laboratory personnel to make determinations/reach conclusions within the confines of



| Name     | RT    | Resp. | S/N      | Ratio  | S/N   | ISTD<br>Resp. | Final Conc.  |
|----------|-------|-------|----------|--------|-------|---------------|--------------|
| THC-OH   | 2.066 | 38067 | 2059.2   | 977.39 | ∞     | 2843615       | 4.543 ng/ml  |
| THC-COOH | 2.137 | 86204 | 141677.5 | 285.55 | 309.0 | 915791        | 19.522 ng/ml |
| THC      | 3.573 | 85417 | 1766.4   | 24.64  | ∞     | 577645        | 4.811 ng/ml  |



**Batch results** D:\MassHunter\Data\2024\am 27-28\032024\QuantResults\am 27.batch.bin

Calibration Last Update 3/21/2024 10:19:39 AM

Instrument
Type
Acq. Method
Sample Position
Injection Volume

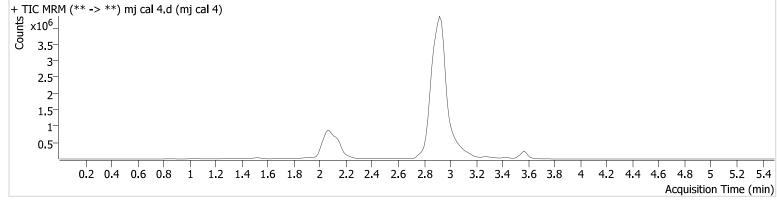
69679 Cal thc quant 50 50.m P3-D1

10 3/20/2024 4:17:37 PM

Acq. Date-Time Sample Info.

Data File Sample Operator Comment mj cal 4.d mj cal 4 Anne Nord

Only drugs and concentrations listed on the laboratory report itself are appropriate to be used for interpretation purposes. Any drugs or values included in the notes but not included on the report are used by laboratory personnel to make determinations/reach conclusions within the confines of the methods.



| Name     | RT    | Resp.               | S/N     | Ratio  | S/N    | ISTD<br>Resp. | Final Conc.  |
|----------|-------|---------------------|---------|--------|--------|---------------|--------------|
| THC-OH   | 2.066 | 91304               | 10808.9 | 922.65 | ∞      | 3212977       | 9.124 ng/ml  |
| THC-COOH | 2.137 | 2 <del>4</del> 7215 | 22288.6 | 278.98 | 1708.2 | 1023340       | 48.035 ng/ml |
| THC      | 3.573 | 164283              | ∞       | 25.94  | 905.3  | 559530        | 9.106 ng/ml  |



**Batch results** D:\MassHunter\Data\2024\am 27-28\032024\QuantResults\am 27.batch.bin

Calibration Last Update 3/21/2024 10:19:39 AM

Instrument
Type
Acq. Method
Sample Position
Injection Volume

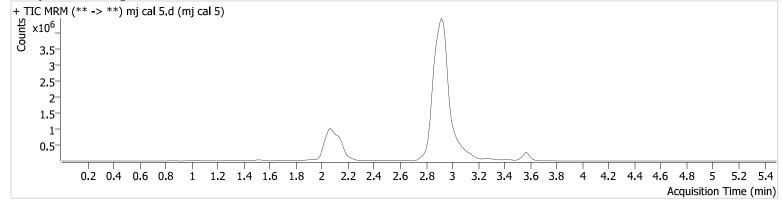
69679 Cal thc quant 50 50.m P3-E1

10 3/20/2

**Acq. Date-Time** 3/20/2024 4:24:11 PM **Sample Info.** 

Data File Sample Operator Comment mj cal 5.d mj cal 5 Anne Nord

Only drugs and concentrations listed on the laboratory report itself are appropriate to be used for interpretation purposes. Any drugs or values included in the notes but not included on the report are used by laboratory personnel to make determinations/reach conclusions within the confines of the methods.



| Name     | RT    | Resp.  | S/N      | Ratio  | S/N    | ISTD<br>Resp. | Final Conc.  |
|----------|-------|--------|----------|--------|--------|---------------|--------------|
| THC-OH   | 2.066 | 215465 | 3143.8   | 864.63 | ∞      | 2767299       | 24.193 ng/ml |
| THC-COOH | 2.137 | 330319 | 460468.3 | 275.58 | 1148.9 | 912603        | 71.313 ng/ml |
| THC      | 3.573 | 349902 | $\infty$ | 24.98  | 472.2  | 447616        | 23.492 ng/ml |



**Batch results** D:\MassHunter\Data\2024\am 27-28\032024\QuantResults\am 27.batch.bin

Calibration Last Update 3/21/2024 10:19:39 AM

Instrument
Type
Acq. Method
Sample Position
Injection Volume

69679 Cal thc quant 50 50.m

P3-F1 10

**Acq. Date-Time** 3/20/2024 4:30:47 PM **Sample Info.** 

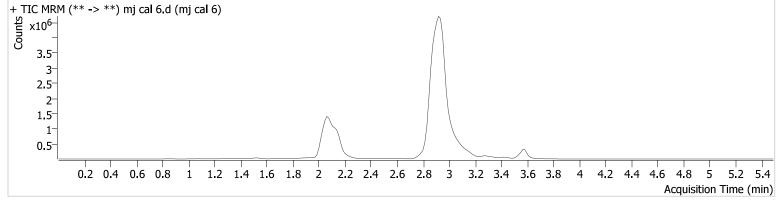
Sample Operator Comment

**Data File** 

mj cal 6.d mj cal 6 Anne Nord

Only drugs and concentrations listed on the laboratory report itself are appropriate to be used for interpretation purposes. Any drugs or values included in the notes but not included on the report are used by laboratory personnel to make determinations/reach conclusions within the confines of

the method



| Name     | RT             | Resp.  | S/N      | Ratio  | S/N                    | ISTD<br>Resp. | Final Conc.  |
|----------|----------------|--------|----------|--------|------------------------|---------------|--------------|
| THC-OH   | 2.066          | 428656 | 4885.6   | 830.72 | ∞                      | 2672469       | 49.348 ng/ml |
| THC-COOH | 2.137          | 429517 | 821689.3 | 275.34 | 140333<br>5 <b>.</b> 1 | 856064        | 98.344 ng/ml |
| THC      | 3 <b>.</b> 573 | 636228 | 52429.3  | 24.70  | 1673.3                 | 373846        | 50.611 ng/ml |



**Batch results** D:\MassHunter\Data\2024\am 27-28\032024\QuantResults\am 27.batch.bin

**Calibration Last Update** 3/21/2024 10:19:39 AM

Instrument **Type** Acq. Method **Sample Position Injection Volume**  69679 Cal thc quant 50 50.m P3-G1

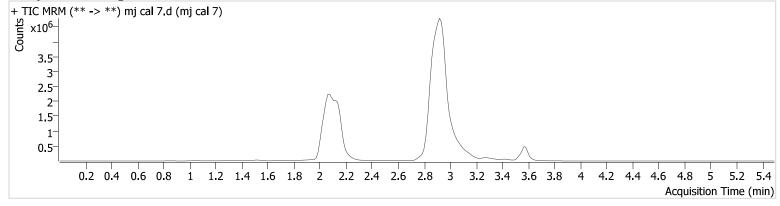
10 3/20/2024 4:37:21 PM

Acq. Date-Time Sample Info.

**Data File** Sample Operator Comment

mj cal 7.d mj cal 7 Anne Nord

Only drugs and concentrations listed on the laboratory report itself are appropriate to be used for interpretation purposes. Any drugs or values included in the notes but not included on the report are used by laboratory personnel to make determinations/reach conclusions within the confines of



| Name     | RT             | Resp.   | S/N    | Ratio  | S/N          | ISTD<br>Resp. | Final Conc.   |
|----------|----------------|---------|--------|--------|--------------|---------------|---------------|
| THC-OH   | 2.066          | 880579  | ∞      | 833.79 | ∞            | 2626440       | 102.646 ng/ml |
| THC-COOH | 2.137          | 1083963 | 5395.8 | 270.25 | 570181<br>.5 | 818993        | 257.261 ng/ml |
| THC      | 3 <b>.</b> 573 | 1182458 | ∞      | 26.03  | $\infty$     | 343290        | 101.972 ng/ml |